

# 22-23 Climate Survey for Parents/Guardians

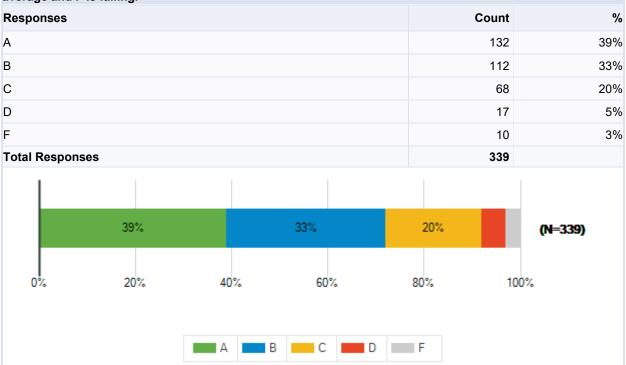
**Survey Results** 

### **Fulshear High School**

Lamar Consolidated ISD February 1 - 22, 2023



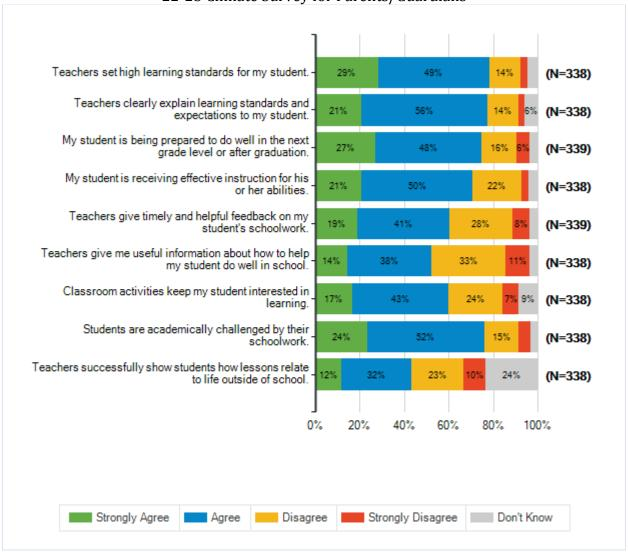
Students receive grades of A, B, C, D or F to report the quality of their work. What grade would you give the overall quality of the education at your student's school? On this scale, A represents outstanding, C is average and F is failing.



#### How strongly do you agree or disagree with each of the following statements?

Below are statements about the quality of education your student receives at this school. As you respond, please think about your experiences this school year.

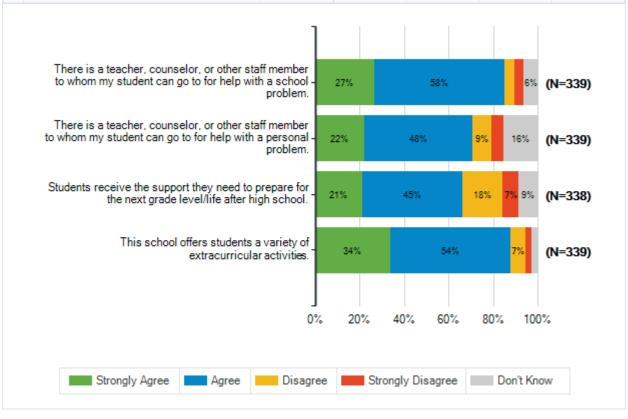
		Strongly Agree	Agree	Disagree	Strongly Disagree	Don't Know	Total Responses
	Teachers set high learning	97	167	48	10	16	
(a)	standards for my student.	29%	49%	14%	3%	5%	338
	Teachers clearly explain	71	190	48	9	20	
(b)	learning standards and expectations to my student.	21%	56%	14%	3%	6%	338
	My student is being prepared	92	162	53	19	13	
(c)	to do well in the next grade level or after graduation.	27%	48%	16%	6%	4%	339
	My student is receiving	71	168	74	11	14	
(d)	effective instruction for his or her abilities.	21%	50%	22%	3%	4%	338
	Teachers give timely and	65	140	95	27	12	
(e)	helpful feedback on my student's schoolwork.	19%	41%	28%	8%	4%	339
	Teachers give me useful	49	127	113	36	13	
(f)	information about how to help my student do well in school.	14%	38%	33%	11%	4%	338
	Classroom activities keep my	57	145	82	25	29	
(g)	student interested in learning.	17%	43%	24%	7%	9%	338
	Students are academically	80	177	52	18	11	
(h)	challenged by their schoolwork.	24%	52%	15%	5%	3%	338
	Teachers successfully show	40	107	78	33	80	
(i)	students how lessons relate to life outside of school.	12%	32%	23%	10%	24%	338



#### How strongly do you agree or disagree with each of the following statements?

Below are statements about the support students receive at school. As you respond, please think about your experiences this school year.

		Strongly Agree	Agree	Disagree	Strongly Disagree	Don't Know	Total Responses
	There is a teacher, counselor, or other staff member to	91	197	16	13	22	
(a)	(a) whom my student can go to for help with a school problem.	27%	58%	5%	4%	6%	339
	There is a teacher, counselor, or other staff member to	75	164	29	18	53	
(b)	whom my student can go to for help with a personal problem.	22%	48%	9%	5%	16%	339
	they need to prepare for the	72	151	62	23	30	
(c)	next grade level/life after high school.	21%	45%	18%	7%	9%	338
	I his school offers students a	115	182	23	10	9	
(d)		34%	54%	7%	3%	3%	339

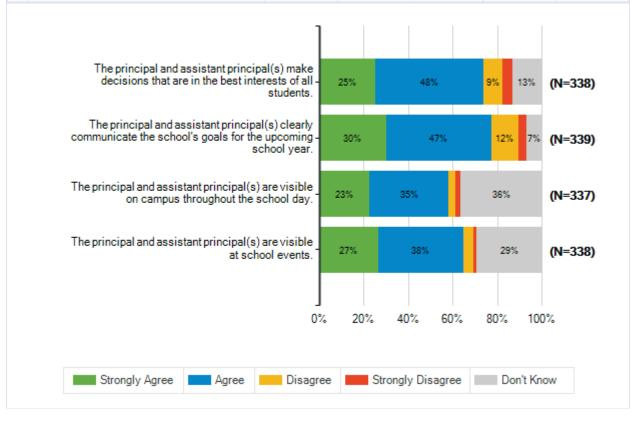


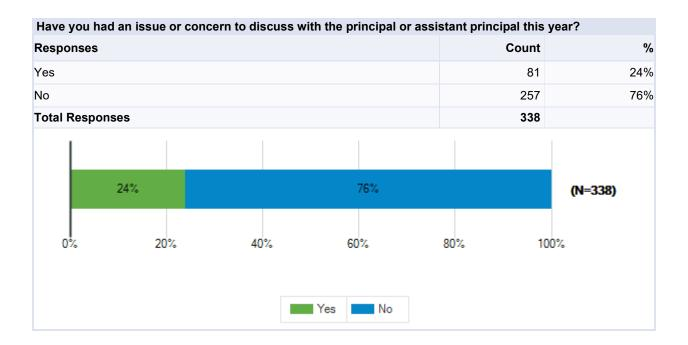
#### How strongly do you agree or disagree with each of the following statements? Below are statements about the support students receive at school. As you respond, please think about your experiences this school year. **Strongly** Strongly **Total Agree** Disagree **Don't Know** Disagree Responses **Agree** 51 188 55 17 27 My student receives support (a) that addresses his or her 338 16% 15% 8% 56% 5% individual needs. 64 171 70 17 16 (b) My student's teacher(s) is/are available when needed. 338 19% 21% 5% 51% 5% My student is able to 82 185 55 16 1 (c) complete all of his/her assignments in a timely 339 24% 0% 55% 16% 5% manner. My student receives support that addresses his or her (N=338) 56% individual needs. My student's teacher(s) is/are available when needed. -51% 21% (N=338)My student is able to complete all of his/her 24% 55% 16% (N=339)assignments in a timely manner. 0% 20% 40% 60% 80% 100% Strongly Disagree Strongly Agree Agree Disagree Don't Know

#### How strongly do you agree or disagree with each of the following statements?

Below are statements related to the principal and assistant principals. As you respond, please think about your experiences this school year.

		Strongly Agree	Agree	Disagree	Strongly Disagree	Don't Know	Total Responses
	The principal and assistant principal(s) make decisions	86	163	30	14	45	
(a)	that are in the best interests of all students.	25%	48%	9%	4%	13%	338
4.	The principal and assistant principal(s) clearly	102	160	41	12	24	
(b)	<ul> <li>communicate the school's goals for the upcoming school year.</li> </ul>	30%	47%	12%	4%	7%	339
	The principal and assistant principal(s) are visible on	77	119	11	7	123	
(c)	campus throughout the school day.	23%	35%	3%	2%	36%	337
	I ne principal and assistant	90	129	15	5	99	
(d)		27%	38%	4%	1%	29%	338



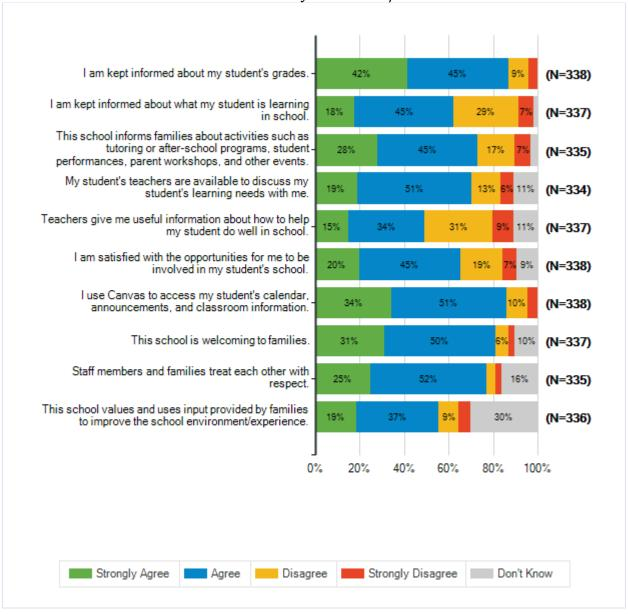


	Strongly	Agree	Disagree	Strongly	Don't Know	Total Responses
	20	43	12	4	2	Responses
he or she was available to talk to you.	25%	53%	15%	5%	2%	81
he or she was courteous	24	37	10	5	5	
and listened to your concerns.	30%	46%	12%	6%	6%	81
he or she responded to	23	36	10	6	5	
your concerns in a professional manner.	29%	45%	13%	8%	6%	80
ho or she resolved your	17	23	24	15	2	
concerns.	21%	28%	30%	19%	2%	81
he or she was court	teous and list	ened to your _ concerns.	30%	46%	12% 6%6% (	N=81)
he or she respon	ded to your co profession	oncerns in a onal manner.	29%	45%	13% 8% 6% (	N=80)
he or sh	e resolved yo	ur concerns	21% 28%	30%	19%	N=81)
		0%	° 20% 4	10% 60%	80% 100%	
	talk to you.  he or she was courteous and listened to your concerns.  he or she responded to your concerns in a professional manner.  he or she resolved your concerns.  he or she was court he or she was court he or she responded to your concerns.	he or she was available to talk to you.  20 25%  he or she was courteous and listened to your concerns.  he or she responded to your concerns in a professional manner.  he or she resolved your concerns.  17 21%  he or she was available to the or she was available to the or she responded to your concerns.  he or she was courteous and list he or she responded to your concerns.	he or she was available to talk to you.  20 43  25% 53%  he or she was courteous and listened to your concerns.  24 37 30% 46%  29% 45%  17 23 21%  28%  he or she resolved your concerns.  he or she was available to talk to your concerns.  he or she responded to your concerns in a professional manner.  he or she responded to your concerns in a professional manner.  he or she resolved your concerns.	he or she was available to talk to you.  he or she was courteous and listened to your concerns.  he or she responded to your concerns in a professional manner.  he or she resolved your concerns.  he or she was available to talk to you.  he or she was courteous and listened to your concerns.  he or she responded to your concerns in a professional manner.  he or she responded to your concerns in a professional manner.  he or she resolved your concerns.  he or she responded to your concerns.  he or she responded to your concerns.	Agree   Agree   Disagree   Disagree   Disagree   Disagree   20   43   12   4	Agree 20 43 12 4 2 he or she was available to talk to you. 25% 53% 15% 5% 2% he or she was courteous and listened to your concerns. 30% 46% 12% 6% 6% he or she responded to your concerns in a professional manner. 29% 45% 13% 8% 6% he or she resolved your concerns. 45% 21% 28% 30% 19% 2% he or she was available to talk to you. 25% 53% 15% he or she resolved your concerns. 25% 53% 15% he or she was available to talk to you. 25% 53% 15% he or she was available to talk to you. 25% 53% 15% he or she responded to your concerns. 25% 25% he or she responded to your concerns in a professional manner. 25% 25% he or she responded to your concerns in a professional manner. 25% 25% 30% 19% he or she responded to your concerns in a professional manner. 25% 30% 19% 15% 15% 15% 15% 15% 15% 15% 15% 15% 15

#### How strongly do you agree or disagree with each of the following statements?

Below are statements about the relationship between you and your student's school. As you respond, please think about your experiences this school year.

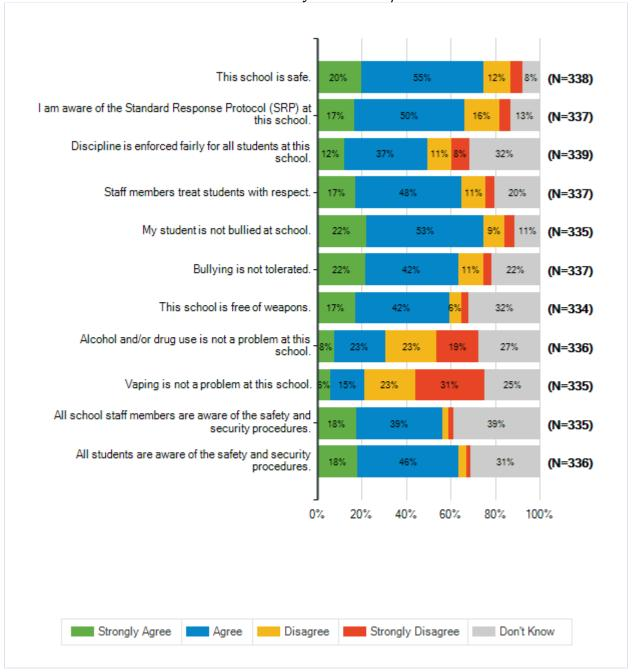
		Strongly Agree	Agree	Disagree	Strongly Disagree	Don't Know	Total Responses
	Lam kant informed about my	141	152	31	13	1	
(a)	I am kept informed about my student's grades.	42%	45%	9%	4%	0%	338
	I am kept informed about	60	150	97	23	7	
(b)	what my student is learning in school.	18%	45%	29%	7%	2%	337
	This school informs families about activities such as tutoring or after-school	94	150	56	24	11	
(c)	programs, student performances, parent workshops, and other events.	28%	45%	17%	7%	3%	335
	My student's teachers are	63	172	43	20	36	
(d)	available to discuss my student's learning needs with me.	19%	51%	13%	6%	11%	334
	Teachers give me useful	51	115	103	31	37	
(e)	information about how to help my student do well in school.	15%	34%	31%	9%	11%	337
	I am satisfied with the	67	153	64	22	32	
(f)	opportunities for me to be involved in my student's school.	20%	45%	19%	7%	9%	338
	I use Canvas to access my student's calendar,	116	174	33	14	1	
(g)	announcements, and classroom information.	34%	51%	10%	4%	0%	338
	This school is welcoming to	105	168	20	9	35	
(h)	families.	31%	50%	6%	3%	10%	337
	Chaff was make any and families	84	174	13	10	54	
(i)	Staff members and families treat each other with respect.	25%	52%	4%	3%	16%	335
	This school values and uses	63	123	31	17	102	
(j)	input provided by families to improve the school environment/experience.	19%	37%	9%	5%	30%	336



How strongly do you agree or disagree with each of the following statements?

Below are statements related to safety and behavior. As you respond, please think about your experiences this school year.

	s school year.	Strongly			Strongly		Total
		Agree	Agree	Disagree	Disagree	Don't Know	Responses
		67	185	41	18	27	
(a)	This school is safe.	20%	55%	12%	5%	8%	338
	I am aware of the Standard	56	167	53	16	45	
(b)	Response Protocol (SRP) at this school.	17%	50%	16%	5%	13%	337
	Disciplina is sufavored faight for	42	126	36	28	107	
(c)	Discipline is enforced fairly for all students at this school.	12%	37%	11%	8%	32%	339
	0. "	58	161	36	14	68	
(d)	Staff members treat students with respect.	17%	48%	11%	4%	20%	337
		75	176	31	15	38	
(e)	My student is not bullied at school.	22%	53%	9%	4%	11%	335
		73	141	38	12	73	
(f)	Bullying is not tolerated.	22%	42%	11%	4%	22%	337
	TI: 1 1: 6 6	57	141	19	10	107	
(g)	This school is free of weapons.	17%	42%	6%	3%	32%	334
		26	78	76	64	92	
(h)	Alcohol and/or drug use is not a problem at this school.	8%	23%	23%	19%	27%	336
	., , ,	20	51	77	104	83	
(i)	Vaping is not a problem at this school.	6%	15%	23%	31%	25%	335
	All school staff members are	60	129	9	7	130	
(j)	aware of the safety and security procedures.	18%	39%	3%	2%	39%	335
	All students are aware of the	61	153	12	6	104	
(k)	safety and security procedures.	18%	46%	4%	2%	31%	336

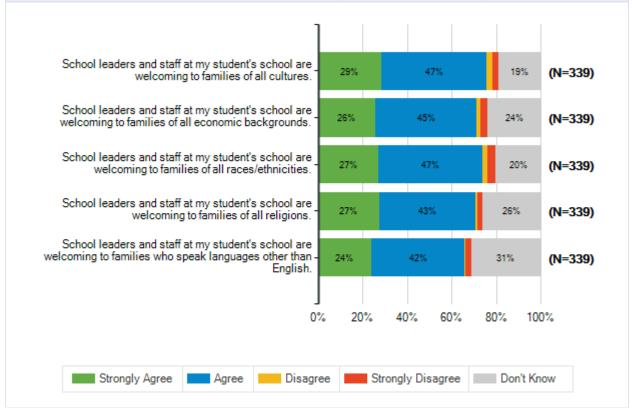


#### How strongly do you agree or disagree with each of the following statements? Below are statements related to how the school is managed. As you respond, please think about your experiences this school year. Strongly Strongly Total Agree Disagree **Don't Know** Disagree Responses **Agree** 120 3 186 12 17 338 (a) My student's school is clean. 36% 4% 1% 5% 55% 9 88 185 40 16 (b) My student has the resources needed for classes. 338 26% 12% 3% 5% 55% My student's school is well-127 193 5 4 10 maintained, with working air (c) conditioning and heat, 339 1% 3% 37% 57% 1% adequate lighting, and wellkept grounds. My student's school is clean. -36% 55% (N=338)My student has the resources needed for classes. -26% 55% (N=338)My student's school is well-maintained, with working air conditioning and heat, adequate lighting, and-37% 57% (N=339)well-kept grounds. 0% 20% 40% 60% 80% 100% Strongly Agree Agree Disagree Strongly Disagree Don't Know

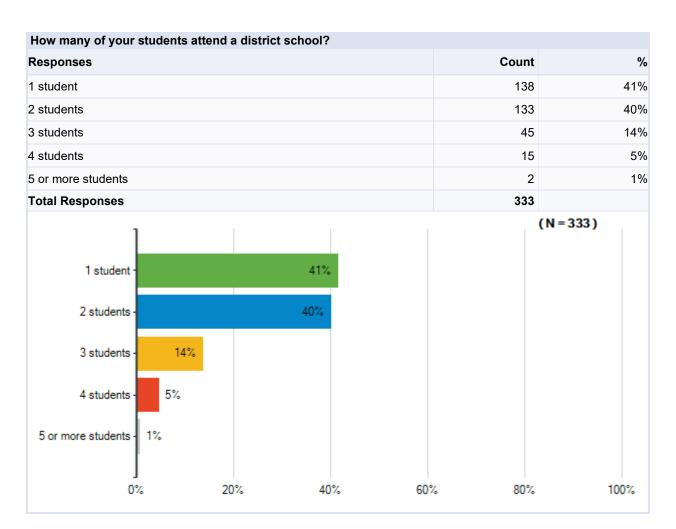
Culture and ClimateThinking about Fulshear High School , how strongly do you agree or disagree with each of the following statements?

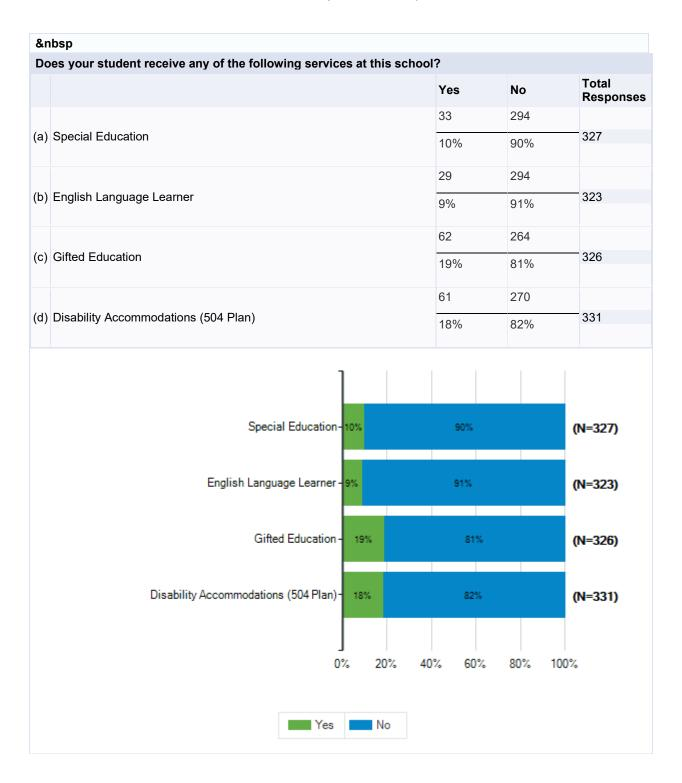
Culture and ClimateThinking about Fulshear High School , how strongly do you agree or disagree with each of the following statements?

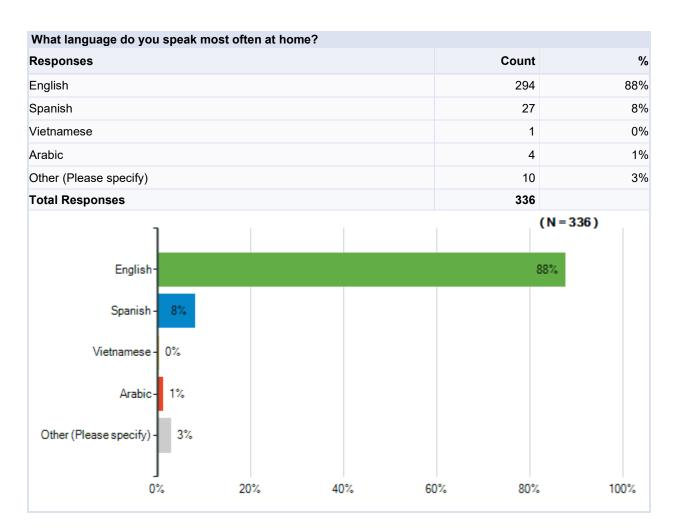
		Strongly Agree	Agree	Disagree	Strongly Disagree	Don't Know	Total Responses
	School leaders and staff at	97	160	8	10	64	Responses
(a)	my student's school are welcoming to families of all cultures.	29%	47%	2%	3%	19%	339
	School leaders and staff at my student's school are	88	153	6	11	81	
(b)	welcoming to families of all economic backgrounds.	26%	45%	2%	3%	24%	339
	School leaders and staff at my student's school are	92	159	7	12	69	
(c)	welcoming to families of all races/ethnicities.	27%	47%	2%	4%	20%	339
	School leaders and staff at my student's school are	93	147	2	9	88	
(d)	welcoming to families of all religions.	27%	43%	1%	3%	26%	339
	School leaders and staff at my student's school are welcoming to families who speak languages other than English.	82	141	1	9	106	
(e)		24%	42%	0%	3%	31%	339



Responses			Count	%
Pre-Kindergarten			0	0%
Kindergarten			0	0%
Grade 1			0	0%
Grade 2			0	0%
Grade 3			1	0%
Grade 4			0	0%
Grade 5			0	0%
Grade 6			0	0%
Grade 7			0	0%
Grade 8			1	0%
Grade 9			105	31%
Grade 10			105	31%
Grade 11			85	25%
Grade 12			38	11%
Total Responses			335	
Pre-Kindergarten - 0% Kindergarten - 0% Grade 1 - 0% Grade 2 - 0% Grade 3 - 0% Grade 4 - 0% Grade 5 - 0% Grade 6 - 0% Grade 7 - 0% Grade 8 - 0% Grade 9 - 0% Grade 10 - 00% Grade 11 - 00%	31% 31% 25%		( N = 3	35)
Grade 10 -	31%	60%	8	0%







Responses				Count	%
·					
Mail				45	13%
Email				310	93%
Telephone				149	44%
Website				36	11%
Notices brought home by student				57	17%
In-person meetings				80	24%
Other (Please specify)				9	3%
Total Unique Responses				335	
Total Responses				686	
Mail - 13 Email -	3%			93	3%
Telephone -		44%			
Website - 11%					
Notices brought home by student-	17%				
In-person meetings	24%				
Other (Please specify) - 3%					
0%	20%	40%	60%	80%	100%

**Note:** Multiple answers per participant possible. Percentages added may exceed 100 since a participant may select more than one answer for this question.

Responses				Co	ount	
Email					321	96
District All-Call system (Skylert)					2	1'
District website					3	1'
Facebook					0	0
Twitter					0	0
Notice brought home by student					2	1'
From another parent					1	0
From a District employee					3	1'
Local news media (TV, radio, newspaper, website)					0	0'
Other (Please specify)					3	1'
Total Responses					335	
-	1	1			( N =	335)
Email -						96%
District All-Call system (Skylert)-	1%					
District website-	1%					
Facebook-	0%					
Twitter-	0%					
Notice brought home by student-	1%					
From another parent -	0%					
From a District employee-	1%					
Local news media (TV, radio, newspaper, website) -	0%					
Other (Please specify) -	1%					
0:	] %	20%	40%	60%	80%	6 100%